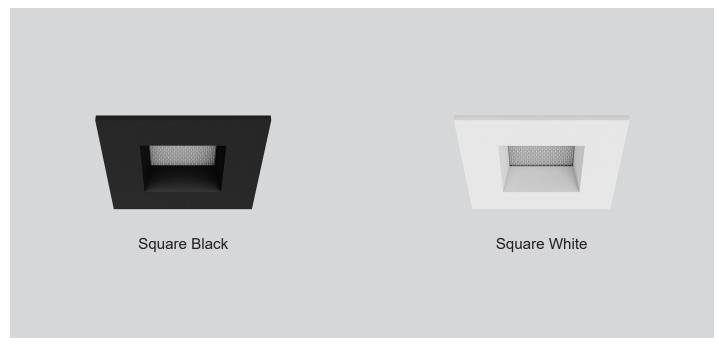
Project:

SHALLOW SQUARE 4"



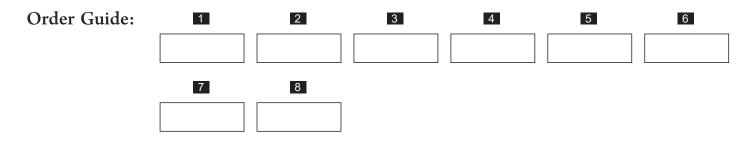
Design Features:

- Shallow fixed 4" Downlight offers specification-grade performance and features, in a completely modular & field-configurable system.
- Made with high powered BRIDGELUX led chip that maintains high lumens per watt with 90 +CRI / Fixture comes with both Single CCT and 5 CCT options.
- Available in both TRIAC and 0-10V dimming.
- Standard remodel installation, new construction housing available.
- LED modules and drivers are easily replaceable.
- Modules are IC Rated available in wattage up to 15W without additional IC box.
- Extruded aluminium heat sink ensures optimal heat dissipation and LED life.
- 5 Year warranty.



Specs Code:

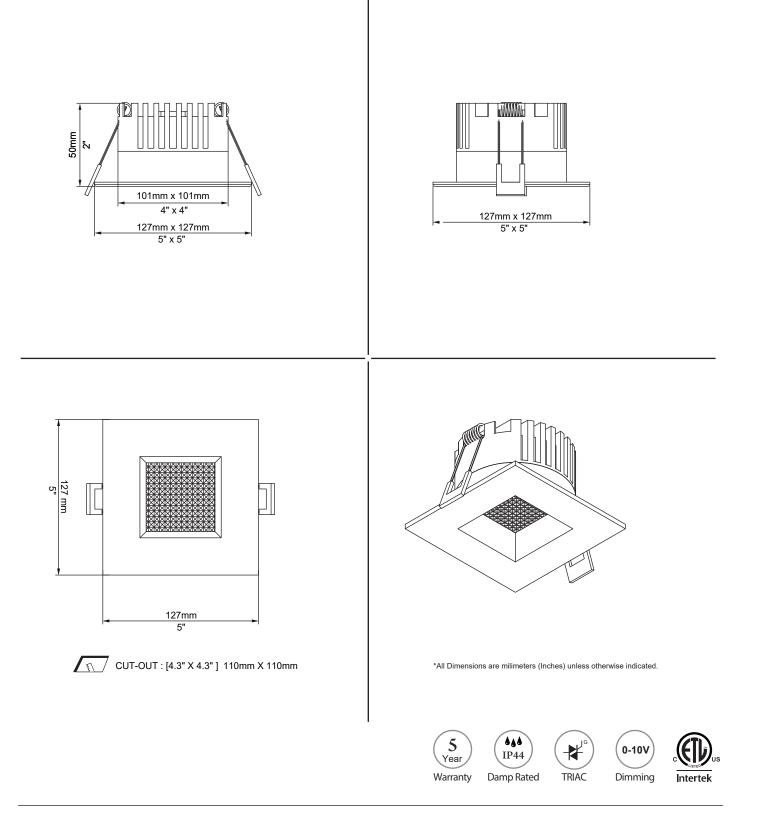
FIXTURE I	0 1	TRIM FINISH 2	LUMENS/ WATT 3	LED OPTION 4	BEAM ANGLE 5
Shallow Square 4 Inch	SHALLOW -SQ4IN	White WH Black BLK Custom CSTM	L975 / 15W L97/15W	5CCT 5CCT	70 Degree 70D
DIMMING	6	HOUSING 7	VOLTAGE 8		
TRIAC	TRIAC	New Construction NC	120V 120V		
0-10V	DMV	IC Rated Housing IC Remodel RMOD	120-277V UNV		



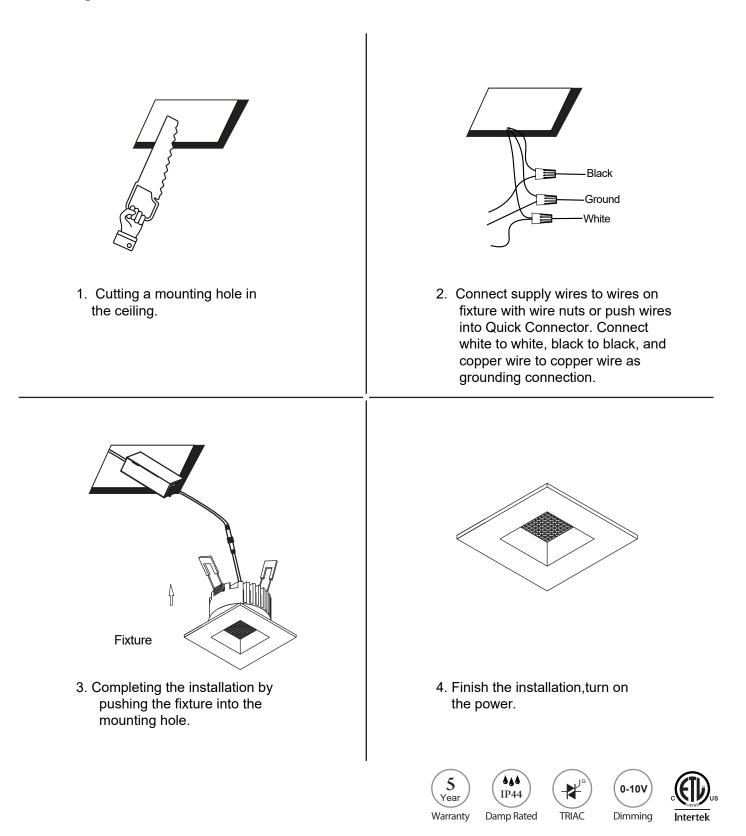
*Example : SHALLOW-SQ4IN-BLK-L97/15-5CCT-70D-BLA-NC-UNV



Product Details:

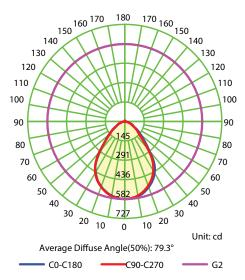


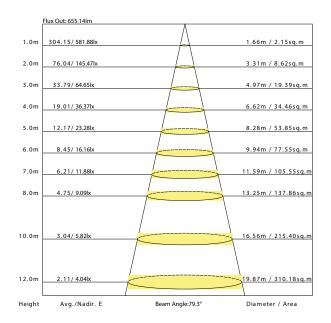
Mounting Details:



Photometric:

Luminous Intensity Distribution Curve





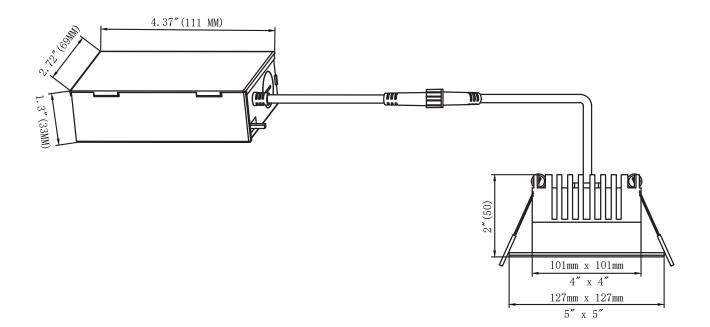
Lighting Chart:

WATT	LUMENS	ССТ	CRI
15W	975 lm	3000K	CRI90





Remote Driver Details:





Technical Details:

Material	Aluminium	
Trim Options	Trim	
Trim Style	Fixed	
Trim Finish	White / Black	
Lumens	Upto 975lm	
Wattage	15W	
Efficacy	65 Lm/W	
UGR	<22	
CRI	90+	
ССТ	5 CCT (2700K-5000K)	
Beam Angle	70°	
Dimming	TRIAC / 0-10V	
Voltage	120V / 120-277V	
Life expectancy	LM 80 > 66,000 Hrs. / LM 70 > 66,000 Hrs.	
Operating Temp.	$-20^{\circ}\text{C} \sim 40^{\circ}\text{C} (-4^{\circ}\text{F} \sim 104^{\circ}\text{F})$	
Housing	Non IC Rated / IC Rated / Remodel	
Certification	ETL LISTED / DAMP RATED	



Damp Rated