

Design Features:

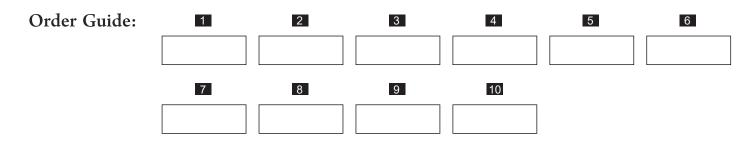
- Introducing Luminara, a cutting-edge downlight that seamlessly fits into the Inspira and Silentium family. designed with advanced high-power LED technology and a precision-engineered low-glare baffle, Luminara combines comfort with architectural finesse. Its elegant circular design ensures consistent, anti-glare illumination, making it the perfect choice for both primary and decorative lighting needs. Luminara's sophisticated aesthetic enhances upscale interiors, from offices and restaurants to hotels, luxury boutiques, and residential spaces, bringing unparalleled light quality and architectural elegance to every environment.
- Made with high powered BRIDGELUX led chip that maintains high lumens per watt with 90+ CRI.
- Available in both TRIAC and 0-10v dimming.
- Standard remodel installation, new construction housing available.
- IC Rated Housing Available up to 28W.
- Extruded aluminium heat sink ensures optimal heat dissipation and LED life.
- 5 Year warranty.



Specs Code:

FIXTURE ID	1	FLANGE	2	NO. OF LIGHT - I	UMENS	- WATTAGE	3	TRIM FINISH	4
Luminara LUM Adjustable -AD	IINARA	Trim Trimless	TR TRL	5 Light - 679Lume 10 Light - 1370Lu 15 Light - 1969Lu	mens / 2	1 Watt 10L-	L679/12W L1370/21W L1969/28W	White Black	WH BLK
BAFFLE FINISH	5	LED OPTION	6	BEAM ANGLE	7	DIMMING	8	HOUSING	9
White	WH	2700K	27K	15 Degree	15D	TRIAC	TRIAC	New Construction	NC
Black	BLK	3000K	30K	30 Degree	30D	0-10V	DMV	Remodel	RMOD
Crome	CR	3500K	35K	40 Degree	40D				
Rose Gold	RG	4000K	40K						
Gold	G								
VOLTAGE	10								
120V	120V								
120-277V	UNV								

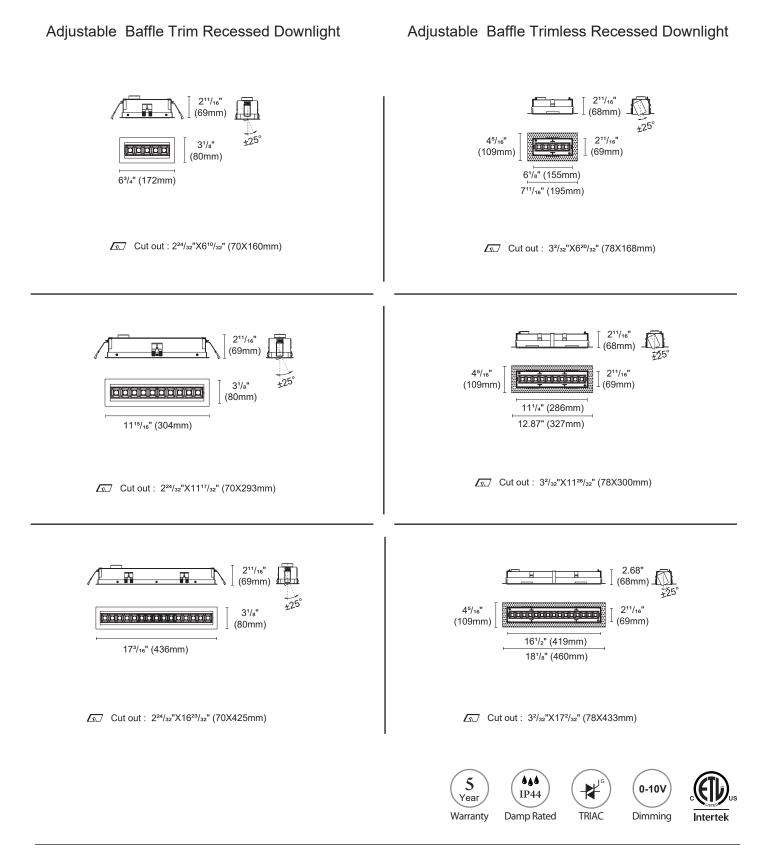
* Please Refer The Lighting Chart For Lumens Per Light.



*Example : LUMINARA-AD-TR-5L-L679/12W-WH-BLK-27K-15D-TRIAC-NC-UNV



Product Details:

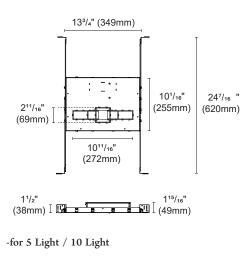


KANO ADJUSTABLE

Product Details:

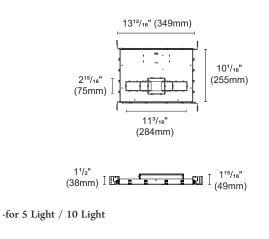
New Construction Plate for Trim

ACCG-25-69x272



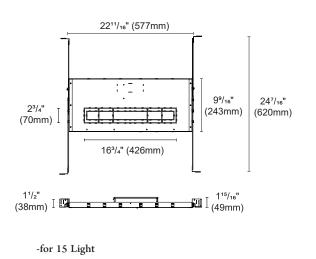
New Construction Plate for Trimless

ACCG-25-75X284



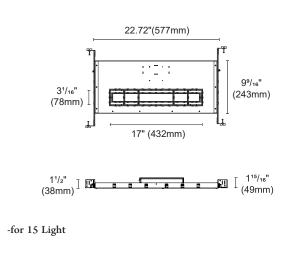
New Construction Plate for Trim

ACCH-1-70x426



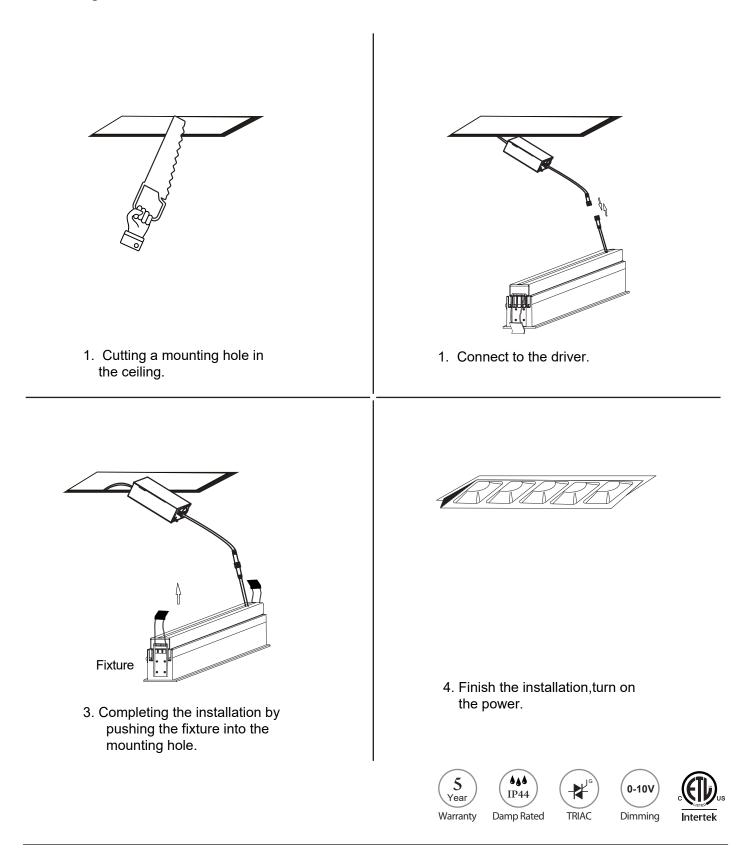
New Construction Plate for Trimless

ACCH-1-78X432





Mounting Details:



Photometric:

Adjsutable -12W-15D

	h(
60 60	
	1.
	2
	3
30 30	4
	5

h(m)	D(m)	E(IX)
	15°	
1.0	0.25	7253
2.0	0.51	1813
3.0	0.77	805
4.0	1.03	453
5.0	1.29	290

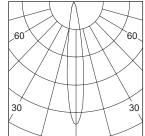
Adjustable -28W-15D

	h(m)	D(m)	E(I×)
60 60		15°	
	1.0	0.26	20159
	2.0	0.52	5040
	3.0	0.78	2240
30 30	4.0	1.04	1260
	5.0	1.30	806

Lighting Chart:

WATT	LUMENS	ССТ	CRI
12W	679 lm	3000K	CRI90
21W	1370 lm	3000K	CRI90
28W	1969 lm	3000K	CRI90

Adjsutable -21W-15D



h(m)	D(m)	E(Ix)
	15°	
1.0	0.26	13320
2.0	0.53	3330
3.0	0.80	1480
4.0	1.07	832
5.0	1.34	532
1		







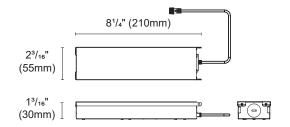


Damp Rated

....

IP44

Driver Details:



Inside: L 7⁷/8" (200mm)X W 2¹/16" (53mm)X H 1¹/16" (27mm)

Type: Gear box and Driver

ACCG-20A-LBS12W-16-C0600-RD	-for 5 Light
ACCG-20A-LBS30W-42-C0600-RD	-for 10 Light
ACCG-20A-LBS30W-48-C0550-RD	-for 15 Light
0-10V	





Technical Details:

Material	Aluminium
Trim Options	Trim / Trimless
Trim Style	Adjustable
Trim Finish	White / Black
Lumens	Upto 1969lm
Wattage	12W / 21W / 28W
Efficacy	70 Lm/W
UGR	<19
CRI	90+
ССТ	2700K / 3000K / 3500K / 4000K
Beam Angle	15° / 30° / 45°
Dimming	TRIAC / 0-10V
Voltage	120V / 120-277V
Life expectancy	LM 80 > 66,000 Hrs. / LM 70 > 66,000 Hrs.
Operating Temp.	-20°C \sim 40°C (-4°F \sim 104°F)
Housing	Non IC Rated / Remodel
Certification	ETL LISTED / DAMP RATED

